


Kalstein ® A different accompaniment, at your service

LABORATORY LINES HOMOGENIZER





All rights reserved ® KALSTEIN France S. A. S.,
Optimum Business Center 450 Rue Baden Powell,

• 34000 Montpellier, France.

Tiff +33 467158849 /+33 680760710/+33 663810







OUR SERVICES

Benefits and Support

In Kalstein France, we take care of the full satisfaction of our customers, that is why we provide value-added services of the highest level based on our experience.



Online Inductions and Trainings

In any part of the world, receive your induction or training from our specialized team of engineers



Quick Response

Our work team is always available to response all your consults or questions, in order to support you in any situation.





#Letsgivemore 💗

Thanks to your purchase, a donation is made to a non-profit foundation that fights against cancer and helps vulnerable communities.



Technical Support

Enjoy of personalized advice for the correct preventive and corrective maintenance of your equipment, thanks to Kalstein's manuals and articles, special catalogues and video tutorials.





Delivery Logistics

We take care of all the necessary logistics for the dispatch of your goods, whether is by sea, land or.air.



Kalstein Worldwide

With more than 25 years growing with our customers, Kalstein's multiformat and modern content, is now present in more than 10 countries and increasing.



YR413/YR413-1/YR413-2 Homogenizer



Description

Fast, effective and reproducible homogenization of a wide range of samples, including tissues and cells hard to lyse. They also own extraordinary power for the processing of even impact resistant samples such as bones or cartilage. The YR413-1 and YR413 are ideal solutions for releasing DNA, RNA, Proteins, Enzymes, etc. from very tough samples while still retaining molecular integrity

Highlights

- 1. "3D Rotating High Speed Motion" for quick disruption of those fibrous tissues and resistant cells
- 2. A wide range of rotation speed settings from 4 to 7 m/s
- 3. Brushless motor realizing no brush particle generation
- 4. Easy to remove sample tube holder and fix sample tubes
- 5. Easy to monitor the disruption process through the clear lid
- 6. Simultaneously homogenization:

YR413-1 6*2ml tubes or 2*5ml tubes

YR413 24*2ml tubes or 12*5ml tubes

YR413-2 24*2ml tubes or 12*5ml tubes

- 7. Disposable tubes ensure no threat of cross-contamination or sample degradation
- 8. The YR413-1 and YR413, YR413-2 vigorously and uniformly shakes the tubes providing an efficient, consistent, highyield and quality homogenization usually in 35s or less

■ YR413-1 homogenizer

- 1. Built upon the innovative design and designed for personal
- 2. Broad performance range -- speed settings from 4 to 7 m/s
- 3. Small footprint -- requires minimal bench space
- 4. Holds 6x0.5ml/1.5ml/2ml or 2x5ml tubes
- 5. Patent design for the damping institutions and hold ultra quiet operation, even at the highest speed running



YR413-2





YR413





#Letsgivemore

Thanks to your purchase, a donation is made to a non-profit foundation that fights against cancer and helps vulnerable communities.



All rights reserved @ KALSTEIN France S. A. S., Optimum Business Center 450 Rue Baden Powell,

34000 Montpellier, France

Tif: +33 467158849 / +33 680760710/ +33 663810023

KALSTEIN FRANCE, S.A. S



YR413/YR413-1 Homogenizer

How to use beads

1.4mm & 2.8mm Ceramic Beads	3mm & 6mm Metal Beads	1mm & 3mm Glass Beads
Ideal for soft animal, plant or human	Ideal for any hard tissue types:	Ideal for microorganisms
tissues:	hair	Optimal for:
brain	teeth	• spores
liver	• bones	• fungi
• skin	• seeds	yeast
leaves	• corn	e-coli, etc.
• gonad	• rice	
muscle, etc.	nail, etc	

We will offer the Lysing Kits which are available with Plastic or Stainless Steel pre-filled sample tubes in future

01

Holder and Adapter

Holder for 6 x 2.0ml and for 2 x 5.0ml FOR YR413-1



Holder and 2-3 x 2.0ml Adapter



Holder and 2-5.0ml Adapter



02

Applications:

Any researcher who requires genomic DNA, total RNA or recombinant protein as a starting material will benefit from the unit system.

- -- Northern blot analysis, qPCR and microarrays
- -- Optimization of recombinant protein expression
- -- Library synthesis and Southern blots
- -- RT-PCR and differential display
- -- Pathogen screening of soil or water
- -- Environmental surveys
- -- Verification of food safety

<u>02</u>

Rotor Adapter

Rotor for 24 \times 2.0ml / Rotor for 12 \times 5.0ml FOR YR413 ad YR413-2





<u>04</u>

Typical Samples:

- 1. Bone, brain, tumors
- 2. Bacteria gram + or -
- 3. Yeast, fungi, spores
- 4. Seeds, roots
- 5. Feces, swabs
- 6. Soil, sediments

<u>05</u>

Grinding tubes

- YR413-1: Simultaneous processing 6*2ml/1.5ml/0.5ml tubes or 2*5ml tubes
- YR413/ YR413-2 Simultaneous processing 24*2ml/1.5ml/0.5ml tubes or 12*5ml tubes
- 3. The grinding tubes must be with high toughness and low temperature resistance



#Letsgivemore



Thanks to your purchase, a donation is made to a non-profit foundation that fights against cancer and helps vulnerable communities.



All rights reserved @ KALSTEIN France S. A. S., Optimum Business Center 450 Rue Baden Powell,

34000 Montpellier, France.
 Tift: +33 467158849 / +33 680760710/ +33 663810023

KALSTEIN FRANCE, S.A. S



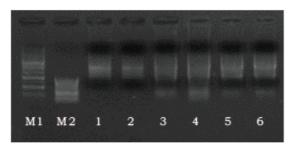
YR413-2 refrigerated homogenizer

YR413-2 refrigerated homogenizer has the internal compressor which was upgraded on the basis of normal YR413 homogenizer. Partial active ingredients will be negatively affected when use the conventional methods to homogenize most of the soft or sensitive samples under room temperature, while the low temperature can prevent this situation. Therefore the cooling technique is the key effective method to save the complete sample. In addition, the sample will change more crisp which can be homogenized easily and efficiently. Thus, YR413-2 refrigerated homogenizer plays an important role in the extraction progress of RNA, DNA and the protein activity determination

- The lowest temperature: -10[°]C
- 2. Internal turbo fan in the homogenized cavity which can keep the temperature uniformity within 2 ℃
- 3. Environment friendly for compressor
- 4. Effectively prevent the reduction of sample activity which caused by the high temperature with the refrigerated function when extracting the RNA, Protein etc
- 5. Has the dry homogenization and wet homogenization function.

Extraction results

Animal tissue extraction result




Remark: M1 was 10kb marker; M2 was 1000kb marker; Line 1 and 2 were room temperature homogenization; Line 3 and 4 were refrigerated homogenization which were homogenized directly when the temperature cooled to 0°C; Line 5 and 6 were refrigerated homogenization which cooled to 0°C and kept 5 min before homogenization.

No.	260nm	280nm	260/280	C:ng/ul
1	3.872	1.963	1.972	154.874
2	4.219	2.073	2.035	168.772
3	16.65	8.177	2.036	665.989
4	20.379	10.15	2.008	815.151
5	17.433	8.741	1.994	697.308
6	13.726	6.792	2.021	549.059

According to the RNA concentration and electrophoretogram above, the results which were homogenized directly when the temperature cooled to 0°C by the refrigerated homogenizer is much better than in room temperature

■ Plant sample extraction result



Remark: M1 was 1000bp marker; Line 1 was vegetable leaf which was treated by liquid nitrogen before homogenization; Line 2 was vegetable leaf treated by refrigerated homogenization; Line 3 was rice which was treated by liquid nitrogen before homogenization; Line 4 was rice treated by refrigerated homogenization; Line 5 was com leaf which was treated by liquid nitrogen before homogenization; Line 6 was com leaf treated by refrigerated homogenization.

No.	260nm	280nm	260/280	C:ng/ul
1. liquid-N2	26.371	16.177	1.63	1054.852
2. Bioprep-24R	20.668	12.285	1.68	826.79
3. liquid-N2	2.143	1.24	1.73	85.741
4. Bioprep-24R	2.014	1.1058	1.82	80.6227
5. liquid-N2	1.911	1.114	1.72	76.447
6. Bioprep-24R	1.898	1.045	1.82	75.9924

According to the RNA concentration and electrophoretogram above, the results which were homogenized by refrigerated homogenizer and treated by liquid nitrogen were similar, while for some soft samples, the results which treated by liquid nitrogen were better because of the sample became more crisp after the treatment by liquid nitrogen



#Letsgivemore 💗



Thanks to your purchase, a donation is made to a non-profit foundation that fights against cancer and helps vulnerable communities.



All rights reserved @ KALSTEIN France S. A. S., Optimum Business Center 450 Rue Baden Powell,

34000 Montpellier, France.

Tif: +33 467158849 / +33 680760710/ +33 663810023 https://kaistein.eu

KALSTEIN FRANCE, S.A. S.



YR413/YR413-1/YR413-2 Homogenizer







Specification

Туре	YR413-1	YR413	YR413-2 (Cooling Function)
Temperature range		_	-10°C~40°C
From RT. to 0°C		_	<30min
Temperature uniformity	—	—	±2°C
Cooling method		_	Compressor refrigeration
Speed Range (m/s)	4.00m/s~7.00m/s	4.00m/s~7.00m/s	4.00m/s~7.00m/s
	increment 0.05m/s	increment 0.05m/s	increment 0.05m/s
Speed Range (rpm)	2500rpm – 4350rpm	2430rpm – 4260rpm	2430pm 4260pm
	increment 10rpm	increment 10rpm	increment 10rpm
Display	LCD	OLED	OLED
Cycle Duration	1s 90s, increment 1s	1s 90s, increment 1s	1s – 90s, increment 1s
Pause time	1s 90s, increment 1s	1s 90s, increment 1s	1s – 90s, increment 1s
Cycle	10	10	10
Programmable	1	50	50
Samples	6 x 2ml/1.5ml or 2 x 5ml	24x 2ml/1.5ml or 12x 5ml	24x 2ml/1.5ml or 12x 5ml
Tube Type	grinding tube	grinding tube	grinding tube
Acceleration Time	<2s	<4s	<4s
Noise	<65 db	<70 db	<70 db
Wearing part	No	No	No
Adapter	Holder for 2ml/5ml (Standard)	Rotor for 2ml x 24 (Standard) or Rotor for 5ml x 12 (Optionall)	
Power	150W	150W	150W
Dimensions (W×D×H)	354mm×218mm×206mm	280mm×360mm×385mm	300mm×500mm×360mm
Weight (kg)	8.9 kg	25.0 kg	40.0 kg
Power Supply	AC100~240V, 50/60Hz	AC100~240V, 50/60Hz	AC100~240V, 50/60Hz







Thanks to your purchase, a donation is made to a non-profit foundation that fights against cancer and helps vulnerable communities.



All rights reserved (8) KALSTEIN France S. A. S., Optimum Business Center 450 Rue Baden Powell,

• 34000 Montpellier, France. Tif: +33 467158849 / +33 680760710/ +33 663810023

https://kaistein.eu Kalstein France, S.A. S





ANY DOUBT? Contact us!

Articles Kalstein

(Social Networks and Official Websites)







Article of the week: How does the climate affect your microscope?

Read more on Kalstein's social medias or official websites





Article of the week: What is the importance of the laboratory refrigerator?

Read more on Kalstein's social medias or official websites https://kalstein.eu/articles

Kalstein Training Videos (Youtube Channel and Official Websites)



Kalstein France - Jacinto Convit Foundation / Allianc...

23 views • 3 years ago



Kalstein's Microscopes

445 views • 1 week ago



MONTPELLIER - FRANCE HEADQUARTER

Optimum Business Center, 450 Rue Baden Powell, 34000 Montpellier - France.

Fax: +33 (0) 4 67 15 88 49 **Tlf:** +33 (0) 6 80 76 07 10 sales@kalstein.eu

https://kalstein.eu/ https://www.kalstein.fr/

Official Websites for Latin America.

